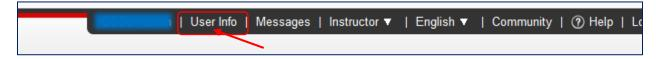
## **Turnitin Quick Submit**

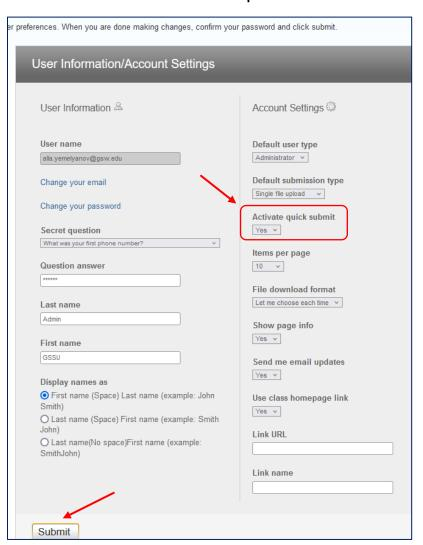
Go to <a href="https://www.turnitin.com">https://www.turnitin.com</a> and select Log In at the top right:

- Select the **Click Here** link next to "Forgotten your password?"
- Enter your GSW email address associated with your Turnitin account.
- Access your email account and select the link provided in the reset email. Check your spam folder if the email does not appear in your inbox.
- Follow the <u>password reset instruction</u> to set up your Turnitin password.

Once you log in, the quick submit setting needs to be enabled from within the **User Info** link located at the top of the page:



• Click the **User Info** link and in the User Information/Account Settings dialog box, make sure that **Yes** is selected under "**Activate quick submit**" and click the **Submit** button at the bottom:



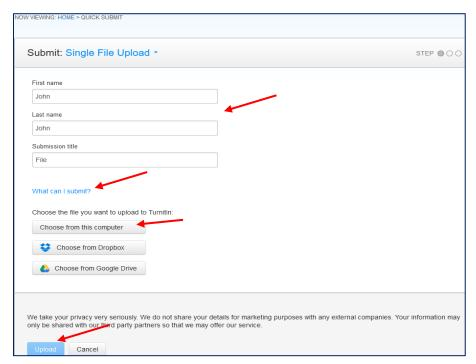
Click the Quick Submit button to get to the submit page:



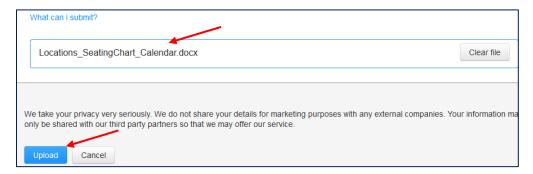
• To start the upload process, click the **Submit** button:



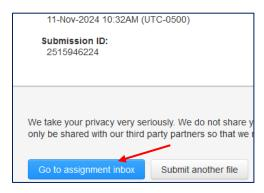
- In the Customize Your Search box, select any (for example, Search student papers) or all the checkboxes and click Submit.
- On the next page, you can enter the student's or any first/last name and the Submission title of your choice. You can learn more about submissions by clicking the **What can I submit?** link:



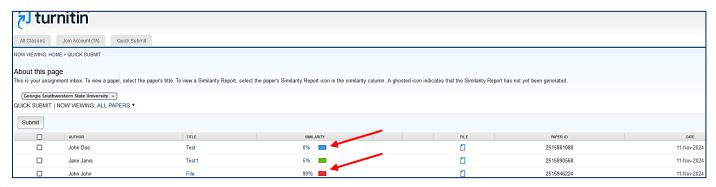
• Click the "Choose from this computer" button, if you saved the file on your computer, select the file from the File Upload dialog box, and click Open. You will see the file in the text box. Click the Upload button:



- The file will be uploaded, and you need to click the **Confirm** button at the bottom to proceed.
- The "Congratulations..." message appears on the page. You can review the information on the page and then click the **Go to Assignment inbox** button:



It'll bring you to the initial page with the submitted file. Click the colorful box next to the
percentage in the Similarity column to see the Similarity Report:



Turnitin will open the similarity report page, where you can review the report.

To learn how to interpret the report, click <u>here</u>.